Max length of units are 600mm.

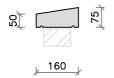
Water drips to underside.

External / Internal units and Stop End units are available.

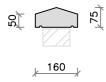




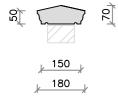
#### CS02 (13kg)



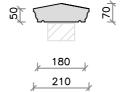
### CS03 (16kg)



## CS04 (13kg)



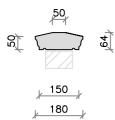
#### CS04A (15kg)



## CS04B (10kg)



### CS04C (12kg)



## CS05 (12kg)

# CS08 (19kg)

